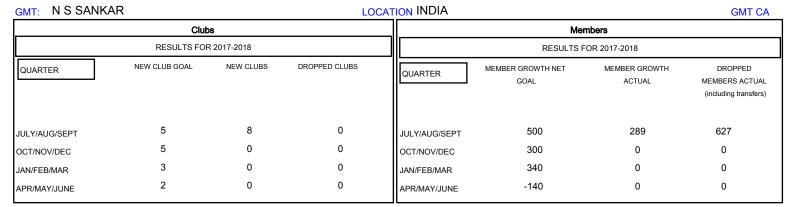


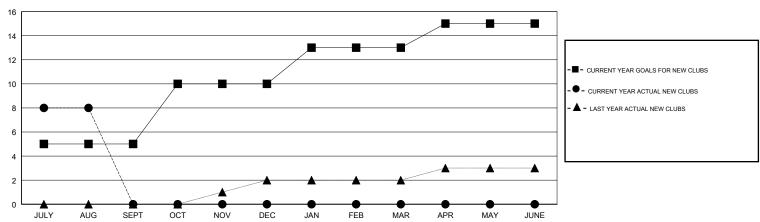
## MONTHLY MEMBERSHIP PROGRESS REPORT

## District 324B1

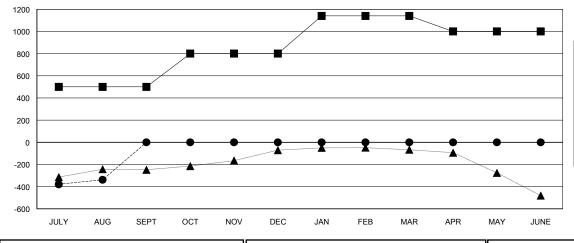
Results as of: 08/31/2017



## GOALS AND ACTUAL NEW CLUBS CUMULATIVE







-■- MEMBER GRO	WTH NET GOAL	
- ● - MEMBER GRO	OWTH ACTUAL	
- A - LAST YEAR M	MEMBERSHIP ACTUA	L

DROPPED CLUBS: 0	
DROPPED MEMBERS	
DECEASED	7
CLUB CANCELLED	0
OTHER	620
TOTAL	627

37 CLUBS OF 97 ADDED 1 OR MORE	
NEW MEMBERS	
	1

MALE 3,795 (72.47%)
FEMALE 1,442 (27.53%)
Women Percentage Fiscal Year Goal: 45%

DUES

CLICK HERE FOR CUMULATIVE
MEMBERSHIP DATA

TOTAL FAMILY UNIT MEMBERS 2,598

FAMILY MEMBERS PAYING HALF 1,465